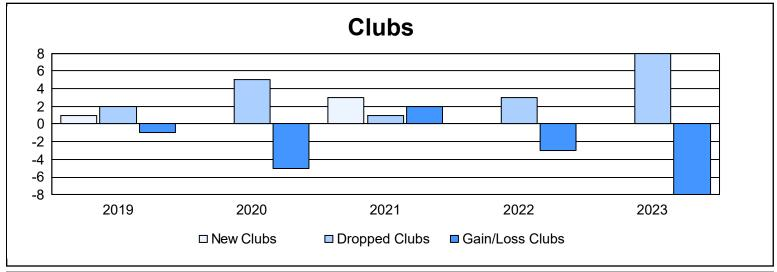
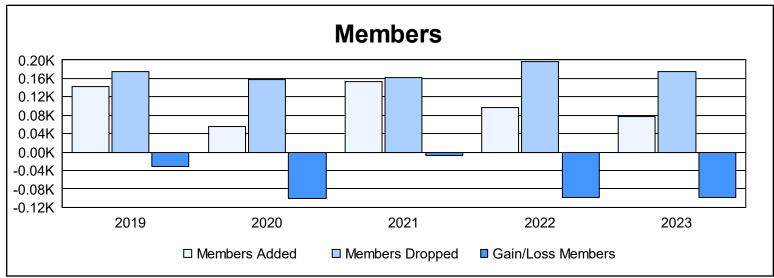
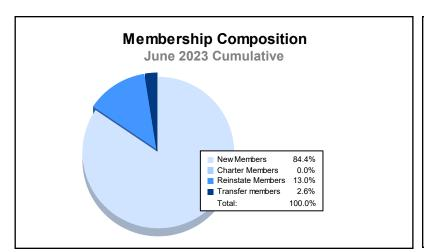
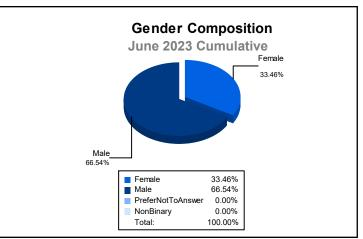
District 18 O As of June 2023 Cumulative

Year	New Clubs	Dropped Clubs	Gain/ Loss Clubs	New Members	Charter Members	Reinstate Members	Transfer Members	Total Member Added	Total Members Dropped	Gain/ Loss Members
2018-2019	1	2	-1	109	25	3	5	142	174	-32
2019-2020	0	5	-5	48	0	6	2	56	157	-101
2020-2021	3	1	2	56	73	23	2	154	161	-7
2021-2022	0	3	-3	86	0	8	3	97	196	-99
2022-2023	0	8	-8	65	0	10	2	77	175	-98
Average	1	4	-3	73	20	10	3	105	173	-67









MBR0065 Page 2 of 2 1/12/2024 9:44:03AM